





# **VACUETTE**<sup>®</sup> Safety Products

Our Innovations for Your Safety

# Needlestick Injuries – Still a Big Risk



Potential source of danger: Recapping a used needle.

Injuries due to contaminated puncture devices are still the most frequent cause of accidents in hospitals. This is a significant source of danger for many employees in the healthcare industry.

At this moment in time, there are already 30 bloodborne pathogens that we know of. The most dangerous are HBV, HCV and HIV. Recent studies show that it is up to ten times more likely for more infections to occur in a hospital setting than in an external setting.

# Prevention - The Only Way to Avert Damages

The aftermath of an infection can have far-reaching effects on both the career and the personal circumstances of the affected person and his/her family, with social as well as financial consequences. This is a burden that cannot be carried by the affected person or insurance company.

Damages must be averted by correct prevention.

# Provide your staff with the necessary protection

Protect your members of staff from this risk, by giving them the workplace security they need to work without unnecessary pressure.

## Let us support you

Our informative brochures can be useful for your employees to help them approach the topic of needlestick injuries professionally.

Using safety products in accordance with the demands of the European Directive 2010/32/EU provides comprehensive protection in various dangerous situations.

## Better protection at an affordable price

A comparison of the costs required for providing care after an injury with the costs required for prevention, shows that prevention has a clear advantage.



# The European Directive 2010/32/EU

In order to prevent needlestick injuries, the European social partners reached a general agreement in 2009, which was passed in 2010 as a Directive of the European Union.

The Directive must be ratified as mandatory national law in all member states by May 11, 2013.

# The Goal: Greatest Possible Safety

The goal is to create a work environment with the greatest possible safety for all employees in the healthcare field. This is to be achieved with information and instruction, building awareness of the dangers, as well as through risk assessment and systematic risk elimination through appropriate protective measures such as, for example, using safety devices with needle protection.

### Act Now!

Faced with the grave dangers, it is advisable to begin putting the changes into practice immediately. In some member states, the preventive measures required by the European Directive have already been put into law, e.g. in Spain or in Germany with the directive "TRBA 250."

# The following product features apply to all **VACUETTE**® Safety products, and are stipulated in the Guideline for implementing the European Directive:

- The device must not detract from patient care
- The device must function reliably
- The safety mechanism must be an integral part of the safety device, and not a separate accessory
- The device must be easy to use and require only a minimal change in technique by medical professionals
- The safety mechanism must be easy to activate and grant the care person adequate control over the procedure
- The device may not create any other safety risks or sources of exposure to blood
- One-handed or automatic activation is preferable
- A clear signal, either acoustic, tangible or visible must indicate to the user correct activation of the safety mechanism
- An activated safety mechanism should be irreversible

Furthermore **VACUETTE**® Safety Products provide additional advantages, which simplify application and increase safety.

# **VACUETTE®** QUICKSHIELD Safety Tube Holder

# For daily blood collection procedures

The **VACUETTE**® QUICKSHIELD Safety Tube Holder is especially suitable for routine blood collection. There is no change to usual collection technique, and the safety shield is activated either one-handed with the aid of solid surface or with the thumb. This product can provide the user with the simplest handling and reliable infection protection. Once activated it is not possible to unthread the used needle, thereby additionally preventing injuries on the backend of the needle sleeve.

Also available as a complete product with a preassembled **VACUETTE**® VISIO PLUS Needle, making the



**VACUETTE®** QUICKSHIELD Complete PLUS Safety Tube Holder

**VACUETTE®** QUICKSHIELD Safety Tube Holder the ideal product for safe blood collection. The **VACUETTE®** VISIO PLUS Needle with optical venipuncture control makes blood collection much easier for the user. With the transparent view window in the needle hub, blood flow is visible immediately upon correct vein penetration.



Thread the needle (Does not applied to pre-assembled version)



2 Remove protective cap



3 Venipuncture



4 Insert the tube



5 Remove the last tube





Activate the safety mechanism (with the aid of solid surface or thumb)



7 Audible click indicates activation



8 Disposal

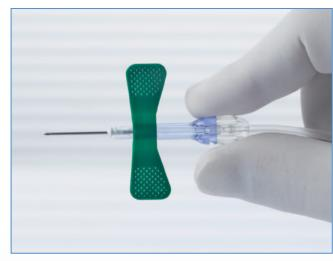
<sup>\*</sup> For the complete handling recommendation please refer to the Instructions for Use for each product.

# **SAFETY Blood Collection Set**

# Especially for difficult vein conditions

The SAFETY Blood Collection Set has been especially developed for patients with difficult vein conditions. As the protection mechanism is activated whilst the needle is still in the vein, a high level of safety is ensured. Correct activation is indicated via an acoustic signal. With the transparent view window, visual control of successful vein penetration is possible, thus increasing venipuncture safety.

The SAFETY Blood Collection Set is available in three versions:



SAFETY Blood Collection Set

- SAFETY Blood Collection/Infusion Set (without Luer Adapter); also suitable for short-term infusion procedures
- SAFETY Blood Collection Set with Luer Adapter
- SAFETY Blood Collection Set with Holder



Remove protective cap



2 Venipuncture



3 Insert the tube




4 Remove the last tube



Activate the safety mechanism
(by pressing down and pulling back the lighter coloured area)



6 Audible click indicates activation



7 Activated SAFETY Blood Collection Set



8 Disposal

<sup>\*</sup> For the complete handling recommendation please refer to the Instructions for Use for each product.

# **VACUETTE®** PREMIUM Safety Needle System Tube-Touch

# Maximum safety

The latest product development from the Preanalytics division is the **VACUETTE**° PREMIUM Safety Needle System Tube-Touch. The safety needle is already integrated into the blood collection holder. The new product is absolute simplicity, as there is no need for the blood collection staff to manually activate the safety mechanism. The safety engineered design represents automatic safety. The visual indicator on the safety shield provides the user additional assistance in identifying the depth of the needle in the vein.




**VACUETTE®** PREMIUM Safety Needle System Tube-Touch

## **Tube-Touch - Activation:**

When the user pushes in the tube, the pressure of the tube onto the back end of the needle releases the safety shield, automatically covering the needle which moves forward lightly resting against patient's skin.

The safety shield can then move freely, enclosing the needle via the spring mechanism as it is withdrawn from the vein. Features of the system are extreme comfort and maximum safety, with the additional advantage that the user can collect blood samples as usual and has no additional handling steps.



Remove foil seal and protective cap



2 Unactivated Safety Needle System



3 Venipuncture



4 Fully insert the tube (activation is automatic)



5 Remove the tube



6 Remove the needle from the vein



7 Activated system



8 Disposal

<sup>\*</sup> For the complete handling recommendation please refer to the Instructions for Use for each product.

# HOLDEX® Single-Use Holder

# Used in combination with Hypodermic Needle-Pro® Needle with Needle Protection Device\*

The practical Luer system for attaching the HOLDEX® single-use holder with a safety hypodermic needle makes daily routine procedures easier. The occasionally time-consuming process of threading in the double-ended multiple use drawing needle is no longer necessary. The HOLDEX® single-use holder features an eccentric (off-centre) Luer adapter. This special design of the holder provides a more comfortable flat angle for venipuncture.



HOLDEX® Single-Use Holder and Hypodermic Needle-Pro®

When used in combination with the Needle-Pro® Needle, the HOLDEX® single-use holder ensures safe blood collection.

The safety protection cap is activated immediately after blood collection with the aid of solid surface.



1 Thread the needle



2 Remove protective cap



3 Venipuncture



4 Insert the tube



5 Remove the last tube



Activate the safety mechanism (with the aid of solid surface)



7 Visually check that the safety mechanism has been activated



8 Disposal

<sup>\*</sup> Needle-Pro® is a registered trademark of Smiths Medical.

<sup>\*\*</sup> For the complete handling recommendation please refer to the Instructions for Use for each product.

# MiniCollect® Safety Lancets

# Maximum safety even for capillary puncture

The handling of the **MiniCollect**\* Safety Lancets could not be easier contributing to a safer working procedure. Slight pressure on the button of the colour-coded lancet casing activates the puncture, after which the lancet is automatically withdrawn into the casing. Once activated, the safety mechanism cannot be reversed.

The **MiniCollect**\* Safety Lancets for Capillary Blood Collection are available in various puncture depths and needle and blade versions, which is easily identifiable with the colour code:

MiniCollect® Safety Lancets version with blade (yellow cap)

MiniCollect® Safety Lancets version mit needle (white cap)

MiniCollect® Safety Lancets with blade:

MiniCollect® Safety Lancets with needle:

pink 1.0 mm, green 1.5 mm, blue 2.0 mm

lavender 1.25 mm / 28G, orange 2.25 mm / 23G





1 Remove the protective cover



2 Position the lancet



3 Skin puncture



4 Drop of blood (Wipe away first the drop of blood, then continue with capillary blood collection per instructions for use.\*)

 $<sup>^{\</sup>ast}$  For the complete handling recommendation please refer to the Instructions for Use for each product.

# **VACUETTE®**PREMIUM Tube

# Optimum protection when opening sample tubes in the laboratory

The **VACUETTE**® PREMIUM Tube with Safety Twist Cap as component of the **VACUETTE**® Blood Collection System provides laboratory staff a high level of protection, especially when opening the tube. Just a half twist is necessary to open the safety cap. This controlled opening movement helps prevent blood splashes and aerosols. The firm fit of the cap enables absolute transport safety.



**VACUETTE® PREMIUM Tubes** 



Open with a short twist movement



Opened tube with Screw Thread

# **Sharps Disposal Containers**

# For disposal of sharp and pointed objects

Disposal containers increase safety considerably. They are used in practically all clinical areas. Our product line covers different disposal containers for varying disposal situations. The capacity volumes range from 0.6 litres to 50 litres. The containers are non-penetrable and once they have been closed, they cannot be re-opened.

Certification: British Standard, UN, AFNOR



Sharps Disposal Containers

# You Will Find a Selection of **VACUETTE®** Safety Products on The Following Pages.

| Item No. | Description  | Packaging |           |
|----------|--|-----------|-----------|
|          | VACUETTE® QUICKSHIELD Safety Tube Holder   |           |           |
| 450230   | VACUETTE® QUICKSHIELD Safety Tube Holder   | 50 pcs.   | 1000 pcs. |
| 450235   | <b>VACUETTE®</b> QUICKSHIELD Complete PLUS 21G x 1", sterile Safety Tube Holder & <b>VACUETTE®</b> VISIO PLUS Needle Combination Product     | 30 pcs.   | 300 pcs.  |
| 450239   | <b>VACUETTE®</b> QUICKSHIELD Complete PLUS 21G x 1 1/2", sterile Safety Tube Holder & <b>VACUETTE®</b> VISIO PLUS Needle Combination Product | 30 pcs.   | 300 pcs.  |
| 450226   | VACUETTE® QUICKSHIELD Complete PLUS 22G x 1", sterile Safety Tube Holder & VACUETTE® VISIO PLUS Needle Combination Product                   | 30 pcs.   | 300 pcs.  |
| 450228   | <b>VACUETTE®</b> QUICKSHIELD Complete PLUS 22G x 1 1/2", sterile Safety Tube Holder & <b>VACUETTE®</b> VISIO PLUS Needle Combination Product | 30 pcs.   | 300 pcs.  |
|          | SAFETY Blood Collection Sets   |           |           |
| 450090   | SAFETY Blood Collection/Infusion Set 25G x 3/4", 19 cm tubing, sterile, single-packed  | 50 pcs.   | 1000 pcs. |
| 450091   | SAFETY Blood Collection/Infusion Set 21G x 3/4", 19 cm tubing, sterile, single-packed  | 50 pcs.   | 1000 pcs. |
| 450092   | SAFETY Blood Collection/Infusion Set 23G x 3/4", 19 cm tubing, sterile, single-packed  | 50 pcs.   | 1000 pcs. |
| 450083   | SAFETY Blood Collection Set + Luer Adapter 21G x 3/4", 10 cm tubing, sterile, single-packed  | 50 pcs.   | 1000 pcs. |
| 450081   | SAFETY Blood Collection Set + Luer Adapter<br>21G x 3/4", 19 cm tubing, sterile, single-packed   | 50 pcs.   | 1000 pcs. |
| 450095   | SAFETY Blood Collection Set + Luer Adapter<br>21G x 3/4", 30 cm tubing, sterile, single-packed   | 50 pcs.   | 1000 pcs. |
| 450084   | SAFETY Blood Collection Set + Luer Adapter<br>23G x 3/4", 10 cm tubing, sterile, single-packed   | 50 pcs.   | 1000 pcs. |
| 450082   | SAFETY Blood Collection Set + Luer Adapter<br>23G x 3/4", 19 cm tubing, sterile, single-packed   | 50 pcs.   | 1000 pcs. |
| 450096   | SAFETY Blood Collection Set + Luer Adapter<br>23G x 3/4", 30 cm tubing, sterile, single-packed   | 50 pcs.   | 1000 pcs. |
| 450099   | SAFETY Blood Collection Set + Luer Adapter<br>25G x 3/4", 30 cm tubing, sterile, single-packed   | 50 pcs.   | 1000 pcs. |
| 450087   | SAFETY Blood Collection Set + Holder<br>21G x 3/4", 10 cm tubing, sterile, single-packed   | 24 pcs.   | 240 pcs.  |
| 450085   | SAFETY Blood Collection Set + Holder<br>21G x 3/4", 19 cm tubing, sterile, single-packed   | 24 pcs.   | 240 pcs.  |
| 450086   | SAFETY Blood Collection Set + Holder<br>23G x 3/4", 19 cm tubing, sterile, single-packed   | 24 pcs.   | 240 pcs.  |
| 450080   | SAFETY Blood Collection Set + Holder<br>25G x 3/4", 30 cm tubing, sterile, single-packed   | 24 pcs.   | 240 pcs.  |
| 450182   | SAFETY Blood Collection Set + Blood Culture Holder<br>21G x 3/4", 19 cm tubing, sterile, single-packed                                       | 24 pcs.   | 240 pcs.  |
| 450183   | SAFETY Blood Collection Set + Blood Culture Holder<br>23G x 3/4", 19 cm tubing, sterile, single-packed                                       | 24 pcs.   | 240 pcs.  |
| 450184   | SAFETY Blood Collection Set + Blood Culture Holder<br>21G x 3/4", 30 cm tubing, sterile, single-packed                                       | 24 pcs.   | 240 pcs.  |
| 450185   | SAFETY Blood Collection Set + Blood Culture Holder<br>23G x 3/4", 30 cm tubing, sterile, single-packed                                       | 24 pcs.   | 240 pcs.  |
|          | VACUETTE® PREMIUM Safety Needle System Tube-Touch  |           |           |
| 450255   | <b>VACUETTE®</b> PREMIUM Safety Needle System Tube-Touch 20G x 1 1/4", sterile   | 50 pcs.   | 800 pcs.  |
| 450257   | <b>VACUETTE®</b> PREMIUM Safety Needle System Tube-Touch 21G x 1 1/4", sterile   | 50 pcs.   | 800 pcs.  |
| 450256   | <b>VACUETTE®</b> PREMIUM Safety Needle System Tube Touch 22G x 1 1/4", sterile   | 50 pcs.   | 800 pcs.  |
|          | Hypodermic Needle-Pro® - Needle with Needle Protection Device  |           |           |
| 4658308  | Hypodermic Needle-Pro® 21G x 1", 25 x 0.8mm  | 100 pcs.  | 800 pcs.  |
| 4658315  | Hypodermic Needle-Pro® 22G x 1", 25 x 0.7mm  | 100 pcs.  | 800 pcs.  |
| 4658309  | Hypodermic Needle-Pro® 21G x 1 1/2, 38 x 0.8mm   | 100 pcs.  | 800 pcs.  |
| 4658307  | Hypodermic Needle-Pro® 22G x 1 1/2", 38 x 0.7mm  | 100 pcs.  | 800 pcs.  |
|          |  |           |           |

| Item No. | Description  | Packaging |           |
|----------|--|-----------|-----------|
|          | HOLDEX® Single-Use Holder PP (sterile)   |           |           |
| 450263   | HOLDEX® Single-Use Holder PP   | 100 pcs.  | 800 pcs.  |
|          | MiniCollect® Safety Lancets  |           |           |
| 450427   | MiniCollect® Safety Lancet, 1 mm, pink, with blade, sterile                            | 200 pcs.  | 2000 pcs. |
| 450428   | MiniCollect® Safety Lancet, 1,5 mm, green, with blade, sterile                         | 200 pcs.  | 2000 pcs. |
| 450429   | MiniCollect® Safety Lancet, 2 mm, blue, with blade, sterile                            | 200 pcs.  | 2000 pcs. |
| 450438   | MiniCollect® Safety Lancet, 1,25 mm, 28G, lavender, with needle, sterile               | 200 pcs.  | 2000 pcs. |
| 450439   | MiniCollect® Safety Lancet, 2,25 mm, 23G, orange, with needle, sterile                 | 200 pcs.  | 2000 pcs. |
|          | VACUETTE® PREMIUM Tubes (Selection from Product Range)                                 |           |           |
| 474092   | 4ml, Z Serum Clot Activator, red/black, 13x75, transparent label                       | 50 pcs.   | 1200 pcs. |
| 476092   | 6ml, Z Serum Clot Activator, red/black, 13x100, transparent label                      | 50 pcs.   | 1200 pcs. |
| 456092   | 6ml, Z Serum Clot Activator, red/black, 13x100, paper label                            | 50 pcs.   | 1200 pcs. |
| 474071   | 4ml, Z Serum Sep Clot Activator, red/yellow, 13x75, transparent label                  | 50 pcs.   | 1200 pcs. |
| 454071   | 4ml, Z Serum Sep Clot Activator, red/yellow, 13x75, paper label                        | 50 pcs.   | 1200 pcs. |
| 476071   | 5ml, Z Serum Sep Clot Activator, red/yellow, 13x100, transparent label                 | 50 pcs.   | 1200 pcs. |
| 456071   | 5ml, Z Serum Sep Clot Activator, red/yellow, 13x100, paper label                       | 50 pcs.   | 1200 pcs. |
| 474084   | 4ml, LH Lithium Heparin, green/black, 13x75, transparent label                         | 50 pcs.   | 1200 pcs. |
| 454084   | 4ml, LH Lithium Heparin, green/black, 13x75, paper label                               | 50 pcs.   | 1200 pcs. |
| 476084   | 6ml, LH Lithium Heparin, green/black, 13x100, transparent label                        | 50 pcs.   | 1200 pcs. |
| 474083   | 4ml, LH Lithium Heparin Sep, green/yellow, 13x75, transparent label                    | 50 pcs.   | 1200 pcs. |
| 454083   | 4ml, LH Lithium Heparin Sep, green/yellow, 13x75, paper label                          | 50 pcs.   | 1200 pcs. |
| 474327   | 3.5ml, 9NC Coagulation sodium citrate 3.2%, light blue/black, 13x75, transparent label | 50 pcs.   | 1200 pcs. |
| 474036   | 4ml, K3E K3EDTA, lavender/black, 13x75, transparent label                              | 50 pcs.   | 1200 pcs. |
|          | Sharps Disposal Containers   |           |           |
| 450330   | Minicompact, 0.6 Litre   | 1 pc.     | 150 pcs.  |
| 450331   | Minicompact, 1.0 Litre   | 1 pc.     | 150 pcs.  |
| 450332   | Biocompact, 1.8 Litre  | 1 pc.     | 30 pcs.   |
| 450333   | Biocompact, 3.0 Litre  | 1 pc.     | 30 pcs.   |
| 450334   | Biocompact, 5.0 Litre  | 1 pc.     | 30 pcs.   |
| 450335   | Biocompact, 10 Litre   | 1 pc.     | 30 pcs.   |
| 450338   | Biogrip, 30 Litre  | 1 pc.     | 1 pc.     |
| 450339   | Biogrip, 50 Litre  | 1 pc.     | 1 pc.     |

# Your Power for Health





For further information, please visit our website www.gbo.com/preanalytics or contact us:

### Austria (Main Office)

Greiner Bio-One GmbH Phone +43 7583 6791-0 Fax +43 7583 6318 E-Mail office@at.gbo.com

#### Brazil

Greiner Bio-One Brasil
Phone +55 19 3468-9600
Fax +55 19 3468-9621
E-Mail office@br.gbo.com

#### China

Greiner Bio-One Suns Co., Ltd. Phone +86 10 83 55 19 91 Fax +86 10 63 56 69 00 E-Mail office@cn.gbo.com

### France

Greiner Bio-One SAS
Phone +33 1 69 86 25 25
Fax +33 1 69 86 25 35
E-Mail office@fr.gbo.com

### Germany

Greiner Bio-One GmbH/Preanalytics Tel +49 7022 948-0 Fax +49 7022 948-514 E-Mail office@de.gbo.com

# Hungary

Greiner Bio-One Hungary Kft.
Phone +36 96 213 088
Fax +36 96 213 198
E-Mail office@hu.gbo.com

#### India

Greiner Bio-One INDIA Pvt., Ltd. Phone +91 120 456 8787 Fax +91 120 456 8788 E-Mail info@gboindia.com

# Netherlands

Greiner Bio-One B.V.
Phone +31 172 4209 00
Fax +31 172 4438 01
E-Mail info@nl.gbo.com

#### Spain

VACUETTE Espana S.A.
Phone +34 91 652 77 07
Fax +34 91 652 33 35
E-Mail info@vacuette.es

# Switzerland

Greiner Bio-One VACUETTE Schweiz GmbH Phone +41 7 12 28 55 22 Fax +41 7 12 28 55 21 E-Mail office@ch.gbo.com

#### Thailand

Greiner Bio-One Thailand Ltd Phone +66 38 4656 33 Fax +66 38 4656 36 E-Mail office@th.gbo.com

# **United Kingdom**

Greiner Bio-One Ltd.
Phone +44 1453 8252 55
Fax +44 1453 8262 66
E-Mail info@uk.gbo.com

#### HSΔ

Greiner Bio-One North America Inc. Phone +1 704 261-7800 Fax +1 704 261-7899 E-Mail info@us.gbo.com

